

36" ALL GAS OPEN BURNER GRAND CHEF RANGE

MAKE ROOM FOR MORE.

The Capital Chef's Collection 36" Range expands your culinary options. Customize the layout by replacing two of the six burners with a 12" Thermo-Griddle™ or BBQ grill.

36" OPEN BURNER RANGETOP FEATURES

- Power-Flame[™] burners are rated at 25,000 BTUs to deliver intense powerful heat
- · All burners turn down to a true simmer
- FineTouch[™] simmer burner rated at 8,000 BTUs
- EZ-Clean[™] Drip Trays Full extension removable drip trays mounted on ball bearing rails
- Ergo-Cool[™] Die cast, chrome-plate ergonomic metal knobs are cool to the touch
- Auto-ignition/re-ignition on all burners
- Island trim attached

36" GRAND CHEF ALL GAS OVEN FEATURES

- · Five rack positions
- Dual 40 Watt oven lights
- · Broil Pan included
- Black porcelain with Titanium speck oven interiors
- 1-1/4" diameter professional-style handle
- Extra-large viewing windows with embossed design
- Heavy-duty oven door hinges
- Tru-Temp[™] convection oven with separate fan On/Off switch
- Height and leveling adjustability
- · Self-clean convection oven.
- Large oven: 4.5 cu. ft. cavity
- 30,000 BTU bake burner for uniform cooking
- 18,000 BTU Infrared broiler behind glass
- Rotomatic[™] motorized rotisserie system
- Heavy-duty cast stainless steel rotisserie prongs
- · Stainless steel rotisserie spit rod
- Three EZ-Glide[™] oven racks

CGSR362B2



GRAND CHEF FEATURES



OPEN BURNER
Restaurant-quality performance.



INFRA-BROIL™

Our 18,000 BTU Grand Chef Infra-Broil[™] grills, toasts, broils, browns, melts, and roasts.



TRU-TEMP™ CONVECTION COOKING

Capital's convection design makes optimal use of the oven cavity and provides precise, even baking.



ROTOMATIC™ ROTISSERIE

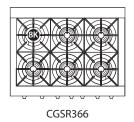
Capital's patented in-oven motorized rotisserie system allows you to cook delicious self-basted roasts and poultry in your kitchen year-round.

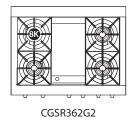


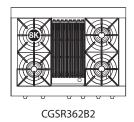
36" ALL GAS OPEN BURNER GRAND CHEF RANGE



OPEN BURNER RANGE CONFIGURATIONS







Capital Cooking offers customized placements of your burners, griddle and BBQ grill. Ask your Capital dealer for details.

COLOR AND FINISH OPTIONS

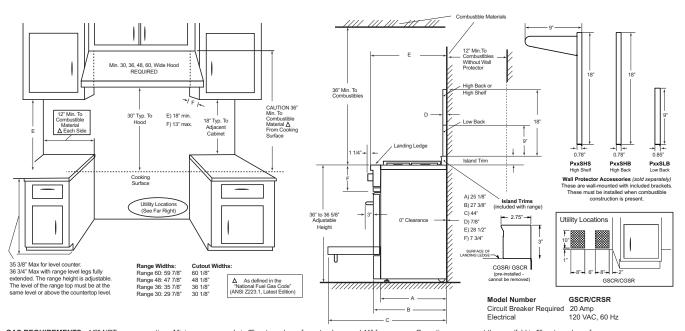
All indoor appliances from Capital Cooking are available in a timeless stainless steel, 10 standard colors, as well as 206 custom RAL colors. Four modern handle and knob finish options are also available.





- 1. Brass Polished
- 2. Chrome Polished
- 3. Brass Satin
- 4. Chrome Satin

CUTOUT DIMENSIONS



GAS REQUIREMENTS: 1/2" NPT gas connection. Minimum gas supply is 7" water column for natural gas and 11" for propane. Operating pressure at the manifold is 5" water column for natural gas and 10" for propane. All units include a gas regulator. The installer must provide a shut-off valve at the rear of the appliance with easy access to shut off the gas for service. High-altitude kits and gas conversion kits are available through the Capital parts department.

