FK24FZC-RS2 24", FREEZER, OFZ Model BUILT-IN

CLASSIC® SERIES







FEATURES

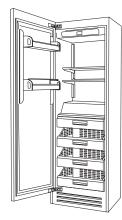
- Made in Italy
- OptiView™: OptiView LED lights
- EventLift[™]: Easily rearrange the shelving without removal using the EvenLift system
- ProVent[™]: Uniform air circulation maintains consistent temperatures throughout the appliance resulting in better food preservation
- Antibacterial Stainless Steel Interiors Drawers: Achieve the highest food quality by storing food in the stainless steel interior drawer that shields against the spread of bacteria
- Total No Frost: No more frost build-up that requires defrosting
- Ice Maker: Get high-quality ice cubes in a variety of sizes
- Water Filter: Get pure water and crystal-clear ice thanks to the integrated water filter and ice maker
- SuperIce™: Temporarily increase ice cube production for gatherings and parties
- Ice Size: Easily switch between medium and large ice cubes
- EquiLance™: Achieve a seamless built-in look with Fhiaba's innovative door hinge


1	
GENERAL PROPERTIES	
Equilance Hinge	YES
Soft-Closing Glides	YES
Low Vibration	YES
OptieView (Led Light Spots)	YES
Shelves	2
Type Of Shelves	GLASS
Door Bins	2
Fridge Interior Drawers	N/A
Freezer Drawers	4
Evenlift Shelves	NO
Full Extension Shelves 90° Door Opening	NO
Full Extension Drawers 90° Door Opening	YES
Defrost Process	AUTOMATIC
Door Open Alarms	YES
Shopping Fridge	NO
Shopping Freezer	YES
Power Failure Alert	YES
Ice Maker With Water Filter	YES
Water Dispenser With Water Filter	NO
Water Filter Cartridge	YES

FK24FZC-RS2

24", FREEZER, OFZ Model BUILT-IN CLASSIC[®] SERIES **PRODUCT DETAIL**







1D | 1M freezer D = door M = separate microclimates

CAPACITY	
Net Capacity	12.1 cuft (342 l)
Upper Compartment Wine Cellar Capacity (Bottles)	N/A
Lower Compartment Wine Cellar Capacity (Bottles)	N/A
TECHNICAL DETAILS	
Total Absorbed Current (A)	2.5
Voltage (V)	115
Frequency (Hz)	60
Power Cord Length	78 3/4" (2 m)
Plug Туре	Nema 5-15P
Climate Class	SN/T
Refrigerant (Gas)	R600a
Water Connection / Female Attachment	3/4" NPT (1/4" elbow adapter)

EFFICIENCY

Estimated Yearly Electricity Use

548 kwh

DIMENSIONS & WEIGHT	
Height Of The Product (Minimum)	83 1/2" (2120 mm)
Adjustable Feet Height	up to 1" (25 mm)
Width Of The Product	24" (610 mm)
Depth Of Product Without Handle	24 3/8" (620 mm)
Cut-out Height	84" (2134 mm)
Cut-out Width	24" (610 mm)
Cut-out Depth	min 24 3/4" (630 mm)
Net Weight	335 lbs (152 kg)
Gross Weight	379 lbs (172 kg)
TEMPERATURE RANGES	
Climate Zones	1
Compartment 1 / Upper Temperature	from 9°F (-13°C) to -9°F (-23°C)
Compartment 2 / Middle Temperature	N/A
Compartment 3 / Low Temperature	N/A

FK24FZC-RS2



24", FREEZER, OFZ Model

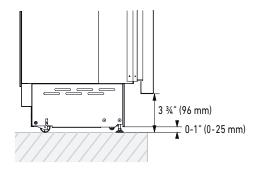
BUILT-IN CLASSIC® SERIES

PRODUCT SPECIFICATIONS AND DIMENSIONS

FRONT VIEW SIDE VIEW 620 (24 3/8") 100 (4") 140 (5 ½") 140 (5 ½") 100 (4") 558 (22") A A Г 610 (24") 2120 (83 1/2") min 2134 2024 (79 ¾") +25 (1") (84") Α 720 (28 3/8")



PLINTH SIZE



Area to be left clear for the anti-tipping brackets

96 (3 ¾") + 25(1") -

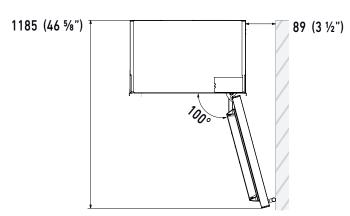
FK24FZC-RS2

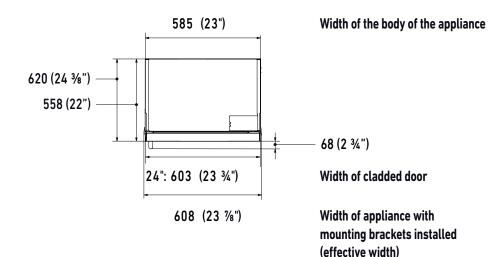
24", FREEZER, OFZ Model BUILT-IN CLASSIC® SERIES PRODUCT SPECIFICATIONS AND DIMENSIONS

TOP VIEWS

Door swing clearance

Minimum distance from the wall (hinge side)





Electrical Connection

