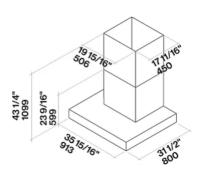
falmec


LINE OUT DOOR

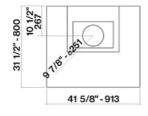
EAN code 8034122362953

Version	FOLIN36W12OS / Wall 36" (90 cm) - 1200 CFM	
Collection	Outdoor	
FEATURES AND PROPERTIES	5	
Materials/Finishes	Scotch brite stainless steel (AISI 304)	
Control	Knob control	
Ducting type	Extracting/Filtering	
Chimney	Optional Chimney	Photograph is fo
Installation type	Wall	
Lighting	LED Strip (3000K)	
Filters	Professional Baffle Filters	
Ducting type		
Dimensions	36 in	
ELECTRICAL CONNECTION A	ND CONSUMPTION	
Maximum consumption	680 W	
Voltage/Frequency	110-120V 60Hz	
BLOWER PERFORMANCE		
Motor	2x600 CFM	
Minimum sound level	0 dB (A)re1pW I.E.C. 60704-2-13	
Maximum sound level	0 dB (A)re1pW I.E.C. 60704-2-13	
WEIGHTS AND DIMENSIONS		
Gross weight	122 lbs	

Gross weight	122 lbs
Net weight	103 lbs
Volume	25 ft
Packaging dimensions	L 41 x H 36 x D30 in









Photograph is for information purposes only. May not correspond to the selected version