### 24", FRIDGE, 0FR Model BUILT-IN

X-PRO<sup>®</sup> SERIES





#### FEATURES

- Made in Italy
- OptiView™: OptiView LED lights
- EventLift™: Easily rearrange the shelving without removal using the EvenLift system
- ProVent<sup>™</sup>: Uniform air circulation maintains consistent temperatures throughout the appliance resulting in better food preservation
- Antibacterial Stainless Steel Interiors Drawers: Achieve the highest food quality by storing food in the stainless steel interior drawer that shields against the spread of bacteria
- Total No Frost: No more frost build-up that requires defrosting
- EquiLance<sup>™</sup>: Achieve a seamless built-in look with Fhiaba's innovative door hinge
- Soft Close System: State-of-the-art closing system ensures refrigerator crisper drawers close smoothly and quietly

#### **GENERAL PROPERTIES** YES Equilance Hinge YES Soft-Closing Glides Low Vibration YES OptieView (Led Light Spots) YES 3 Shelves Type Of Shelves GLASS Door Bins 3 Fridge Interior Drawers 3 Freezer Drawers N/A **Evenlift Shelves** YES Full Extension Shelves 90° Door Opening NO Full Extension Drawers 90° Door Opening YES **Defrost Process** AUTOMATIC Door Open Alarms YES YES Shopping Fridge NO **Shopping Freezer** YES **Power Failure Alert** Ice Maker With Water Filter NO



YES

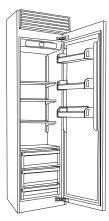
YES

Water Dispenser With Water Filter

Water Filter Cartridge

24", FRIDGE, OFR Model BUILT-IN **X-PRO® SERIES PRODUCT DETAIL** 



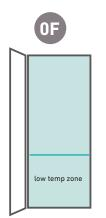


CAPACITY	
Net Capacity	13 cuft (368 l)
Upper Compartment Wine Cellar Capacity (Bottles)	N/A
Lower Compartment Wine Cellar Capacity (Bottles)	N/A
TECHNICAL DETAILS	
Total Absorbed Current (A)	2.5
Voltage (V)	115
Frequency (Hz)	60
Power Cord Length	78 3/4" (2 m)
Plug Type	Nema 5-15P
Climate Class	SN/T
Refrigerant (Gas)	R600a
Water Connection / Female Attachment	3/4" NPT (1/4" elbow adapter)

#### EFFICIENCY

Estimated Yearly Electricity Use

296 kwh



# 1D | 1M

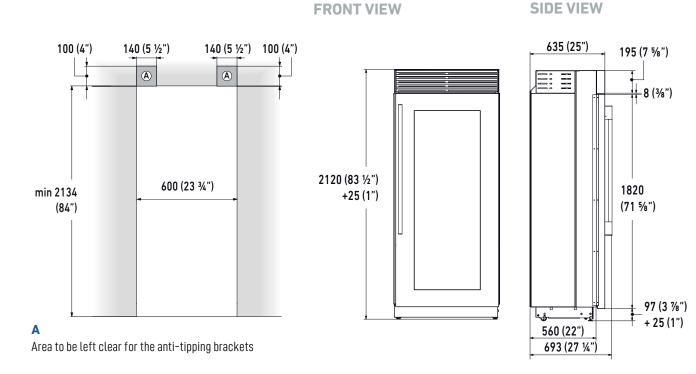
fridge D = door M = separate microclimates

DIMENSIONS & WEIGHT	
Height Of The Product (Minimum)	83 1/2" (2120 mm)
Adjustable Feet Height	up to 1" (25 mm)
Width Of The Product	23 5/8" (599 mm)
Depth Of Product Without Handle	25" (635 mm)
Cut-out Height	84" (2134 mm)
Cut-out Width	23 3/4" (600 mm)
Cut-out Depth	min 25" (635 mm)
Net Weight	291 lbs (132 kg)
Gross Weight	335 lbs (152 kg)
TEMPERATURE RANGES	
Climate Zones	1
Compartment 1 / Upper Temperature	from 34°F(1°C) to 45°F (7°C)
Compartment 2 / Middle Temperature	N/A
Compartment 3 / Low Temperature	N/A



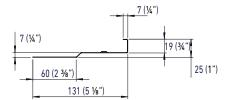
# 24", FRIDGE, OFR Model **BUILT-IN**

### **X-PRO® SERIES PRODUCT SPECIFICATIONS AND DIMENSIONS**



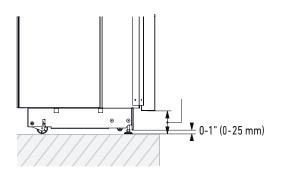
Requires J-profile trim kit to finish the large openings / gaps around the appliance or use the standard plastic mounting clips for fitting into Euro width cabinet.

### **J** profile

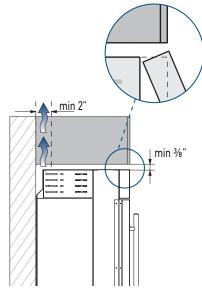


code FXJTRIMSS

### **PLINTH SIZE**



**TOP VENTILATION** 



If the units are to be installed inside a cutout

or within an enclosed structure, it is necessary to design a ventilation shaft at the back of the cutout to assure proper ventilation at the back of the unit.

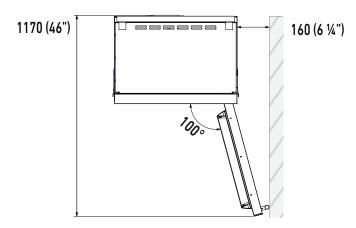
Cross-sectional chimney ventilation area should equal  $200 \text{ cm}^2$  ( $31 \text{ in}^2$ ).

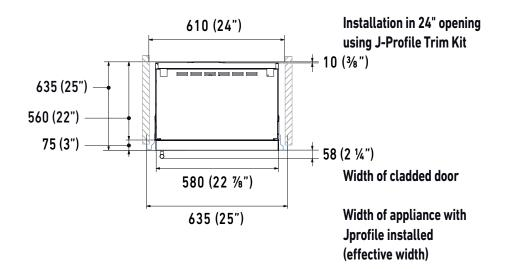
## 24", FRIDGE, 0FR Model BUILT-IN X-PRO® SERIES PRODUCT SPECIFICATIONS AND DIMENSIONS

**TOP VIEWS** 

#### Door swing clearance

Minimum distance from the wall (hinge side)





## **Electrical Connection**

