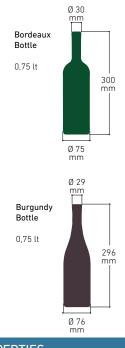
# 24", WINE CELLAR, 0FW Model

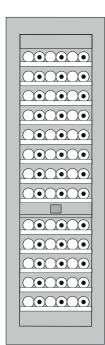
### **BUILT-IN**

X-PRO® SERIES









Fhaba

#### **FEATURES**

- Made in Italy
- OptiView™: OptiView LED lights
- ProVent™: Uniform air circulation maintains consistent temperatures throughout the appliance resulting in better food preservation
- Humidity Control: Choose between high, medium and low humidity particularly important for wine storage
- Total No Frost: No more frost build-up that requires defrosting
- EquiLance™: Achieve a seamless built-in look with Fhiaba's innovative door hinge

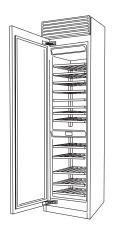
GENERAL PROPERTIES	
Equilance Hinge	YES
Soft-Closing Glides	NO
Low Vibration	YES
OptieView (Led Light Spots)	YES
Shelves	13
Type Of Shelves	WOOD
Door Bins	N/A
Fridge Interior Drawers	N/A
Freezer Drawers	N/A
Evenlift Shelves	NO
Full Extension Shelves 90° Door Opening	YES
Full Extension Drawers 90° Door Opening	NO NO
Defrost Process	AUTOMATIC
Door Open Alarms	YES
Shopping Fridge	NO NO
Shopping Freezer	NO NO
Power Failure Alert	YES
Ice Maker With Water Filter	NO NO
Water Dispenser With Water Filter	NO NO
Water Filter Cartridge	NO

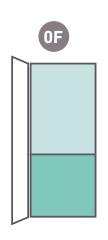
24", WINE CELLAR, 0FW Model

**BUILT-IN** 

X-PRO® SERIES

## **PRODUCT DETAIL**







M = separate microclimates

Filaba

CAPACITY	
Net Capacity	12.4 cuft (352 l)
Upper Compartment Wine Cellar Capacity (Bottles)	48
Lower Compartment Wine Cellar Capacity (Bottles)	30
TECHNICAL DETAILS	
Total Absorbed Current (A)	2.5
Voltage (V)	115
Frequency (Hz)	60
Power Cord Length	78 3/4" (2 m)
Plug Type	Nema 5-15P
Climate Class	SN/T
Refrigerant (Gas)	R600a
Water Connection / Female Attachment	N/A
EFFICIENCY	
Estimated Yearly Electricity Use	232 kwh

DIMENSIONS & WEIGHT	
Height Of The Product (Minimum)	83 1/2" (2120 mm)
Adjustable Feet Height	up to 1" (25 mm)
Width Of The Product	23 5/8" (599 mm)
Depth Of Product Without Handle	25" (635 mm)
Cut-out Height	84" (2134 mm)
Cut-out Width	23 3/4" (600 mm)
Cut-out Depth	min 25" (635 mm)
Net Weight	335 lbs (152 kg)
Gross Weight	379 lbs (172 kg)
TEMPERATURE RANGES	
Climate Zones	2
Compartment 1 / Upper Temperature	from 39°F (4°C) to 64°F (18°C)
Compartment 2 / Middle Temperature	N/A
Compartment 3 / Low Temperature	from 39°F (4°C) to 64°F (18°C)

24", WINE CELLAR, 0FW Model

**BUILT-IN** 

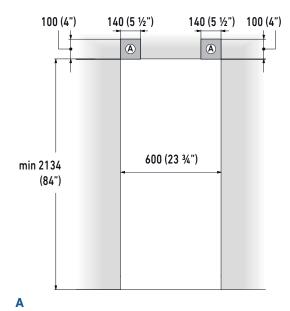
X-PRO® SERIES

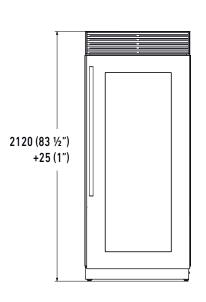
## PRODUCT SPECIFICATIONS AND DIMENSIONS

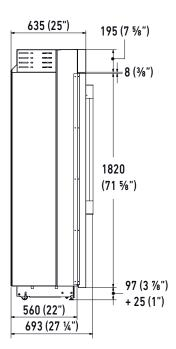
Fhaha







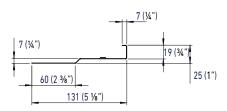




Area to be left clear for the anti-tipping brackets

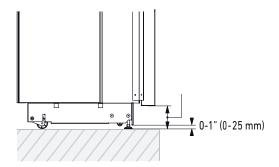
Requires J-profile trim kit to finish the large openings / gaps around the appliance or use the standard plastic mounting clips for fitting into Euro width cabinet.

#### J profile

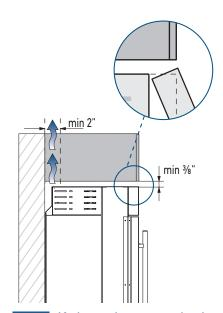


code FXJTRIMSS

#### **PLINTH SIZE**



#### **TOP VENTILATION**



If the units are to be installed inside a cutout or within an enclosed structure, it is necessary to design a ventilation shaft at the back of the cutout to assure proper ventilation at the back of the unit.

Cross-sectional chimney ventilation area should equal  $200 \, \text{cm}^2$  ( $31 \, \text{in}^2$ ).

24", WINE CELLAR, 0FW Model

**BUILT-IN** 

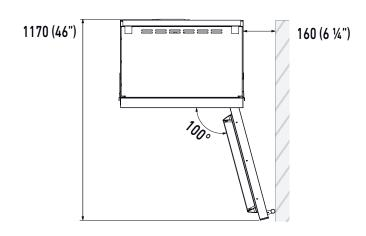
X-PRO® SERIES

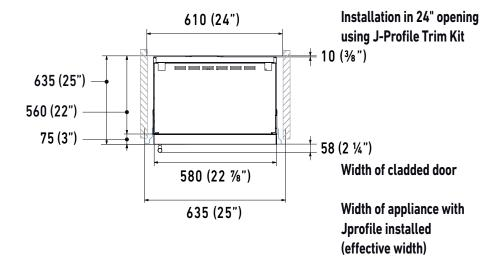
### PRODUCT SPECIFICATIONS AND DIMENSIONS

**TOP VIEWS** 

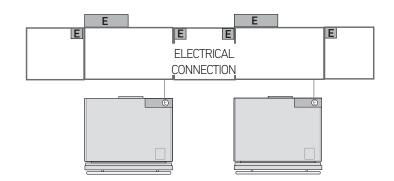
### Door swing clearance

Minimum distance from the wall (hinge side)





#### **Electrical Connection**





Electrical and water connections (if applicable) should be reachable without having to uninstall the appliance. If the connections must be made directly behind the appliance then it is recommended to recess those connections.

Fhaba

**IMPORTANT:** do not put the water shut-off valve behind the appliance where it will be inaccessible.