FP30RFC-LS2 30", FRIDGE, 0FR Model BUILT-IN

X-PRO[®] SERIES





FEATURES

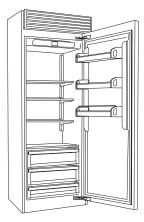
- Made in Italy
- OptiView™: OptiView LED lights
- EventLift[™]: Easily rearrange the shelving without removal using the EvenLift system
- ProVent[™]: Uniform air circulation maintains consistent temperatures throughout the appliance resulting in better food preservation
- Antibacterial Stainless Steel Interiors Drawers: Achieve the highest food quality by storing food in the stainless steel interior drawer that shields against the spread of bacteria
- Total No Frost: No more frost build-up that requires defrosting
- EquiLance[™]: Achieve a seamless built-in look with Fhiaba's innovative door hinge
- Soft Close System: State-of-the-art closing system ensures refrigerator crisper drawers close smoothly and quietly

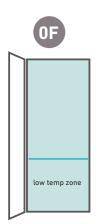
GENERAL PROPERTIES	
Equilance Hinge	YES
Soft-Closing Glides	YES
Low Vibration	YES
OptieView (Led Light Spots)	YES
Shelves	3
Type Of Shelves	GLASS
Door Bins	3
Fridge Interior Drawers	3
Freezer Drawers	N/A
Evenlift Shelves	YES
Full Extension Shelves 90° Door Opening	NO
Full Extension Drawers 90° Door Opening	YES
Defrost Process	AUTOMATIC
Door Open Alarms	YES
Shopping Fridge	YES
Shopping Freezer	NO
Power Failure Alert	YES
Ice Maker With Water Filter	NO
Water Dispenser With Water Filter	YES
Water Filter Cartridge	YES

FP30RFC-LS2

30", FRIDGE, OFR Model BUILT-IN **x-pro® SERIES PRODUCT DETAIL**







1D | 1M fridge

D = door M = separate microclimates

CAPACITY	
Net Capacity	16.9 cuft (479 l)
Upper Compartment Wine Cellar Capacity (Bottles)	N/A
Lower Compartment Wine Cellar Capacity (Bottles)	N/A
TECHNICAL DETAILS	
Total Absorbed Current (A)	2.5
Voltage (V)	115
Frequency (Hz)	60
Power Cord Length	78 3/4" (2 m)
Plug Туре	Nema 5-15P
Climate Class	SN/T
Refrigerant (Gas)	R600a
Water Connection / Female Attachment	3/4" NPT (1/4" elbow adapter)

EFFICIENCY

Estimated Yearly Electricity Use

343 kwh

DIMENSIONS & WEIGHT	
Height Of The Product (Minimum)	83 1/2" (2120 mm)
Adjustable Feet Height	up to 1" (25 mm)
Width Of The Product	29 1/2" (749 mm)
Depth Of Product Without Handle	25" (635 mm)
Cut-out Height	84" (2134 mm)
Cut-out Width	29 5/8" (752 mm)
Cut-out Depth	min 25" (635 mm)
Net Weight	357 lbs (162 kg)
Gross Weight	403 lbs (183 kg)
TEMPERATURE RANGES	
Climate Zones	1
Compartment 1 / Upper Temperature	from 34°F(1°C) to 45°F (7°C)
Compartment 2 / Middle Temperature	N/A
Compartment 3 / Low Temperature	N/A

FP30RFC-LS2



30", FRIDGE, OFR Model BUILT-IN X-PRO® SERIES

PRODUCT SPECIFICATIONS AND DIMENSIONS

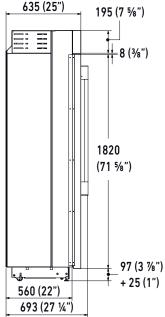
 100 (4")
 140 (5 ½")
 140 (5 ½")
 100 (4")

 Imin 2134
 752 (29 5%")
 2120 (83 ½")
 2120 (83 ½")

 (84")
 125 (1")
 100 (4")
 100 (4")

 A
 560 (22")
 560 (22")
 100 (4")

FRONT VIEW

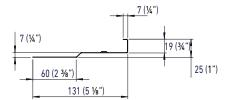


SIDE VIEW

Area to be left clear for the anti-tipping brackets

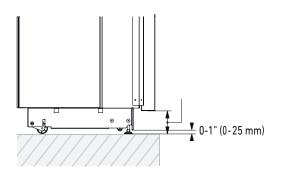
Requires J-profile trim kit to finish the large openings / gaps around the appliance or use the standard plastic mounting clips for fitting into Euro width cabinet.

J profile

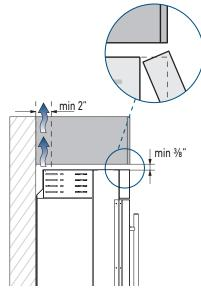


code FXJTRIMSS

PLINTH SIZE



TOP VENTILATION



If the units are to be installed inside a cutout or within an enclosed structure, it is necessary to design a ventilation shaft at the back of the cutout to assure proper ventilation at the back of the unit.

Cross-sectional chimney ventilation area should equal 200 cm^2 (31 in^2).

FP30RFC-LS2

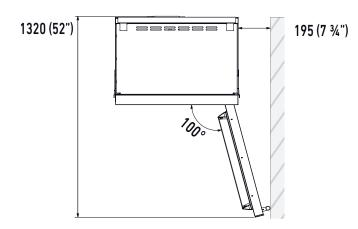


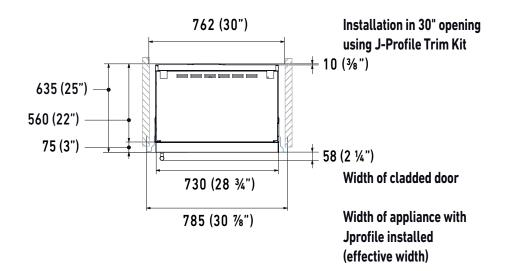
30", FRIDGE, 0FR Model BUILT-IN **X-PRO® SERIES PRODUCT SPECIFICATIONS AND DIMENSIONS**

TOP VIEWS

Door swing clearance

Minimum distance from the wall (hinge side)





Electrical Connection

