# HCB 2091G

**Fully Integrated Appliances** 



## **Refrigeration and Freezing**





home.liebherr.com

	HCB 2091G	
Energy consumption (kWh / y)	580	
Estimated Yearly Energy Cost* in US \$	81	
Sound rating** dB(A)	39	
Total refrigerator capacity cu.ft. (l)	12.9(365)	
BioFresh compartment cu.ft. (l)	2.4(6.9)	
Freezer capacity cu.ft. (l)	6.0(170)	
Electronic control	MagicEye with digital temp.	
	display, touch electronic	
Defrost type	Automatic	
Interior light	LED Light column/ LED ceiling	
Number of shelves	4	
Number of door racks	6	
Number of BioFresh drawers	2	
Number of freezer drawers	2	
Refrigerator Temperature range °F (°C)	+36°F to +43°F (+2°C to +6°C)	
Freezer Temperature range °F (°C)	+7°F to -17°F (-14°C to -27°C)	
Water filter	yes	
Ice maker	Fixed with water connection	
Ice cube output lbs. (kg.)	3.1(1.4)	
Ice cube stock lbs. (kg.)	6(2.7)	
Door hinges	left	
Product dimensions		
in inch (H / W / D)	79 13/16" / 35 7/8" / 24 1/16"	
in cm (H / W / D)	202.7/91/61.5	
Cut out dimensions		
in inch (H / W / D)	80"-81 5/8" / 36 1/16" / 25"	
in cm (H / W / D)	203.2-207.2/91.5/63.5	
Net weight lbs. (kg)	370.4 (168.0)	
Voltage V / Hz	115/60	

\* Energy Cost will depend on utility rates and use. Estimated energy cost based on a national average electricity cost of 14 cents per KWh. \*\* Noise output – according to EN 60704-3



Accessories		
Water Filter	9880980/7440002/ 9883057	
Stainless Steel Round Handles 9900327		9900327
Brushed Aluminimum Square Handles		9900329
Door Stopper 90*		9096699
Stainless Steel Panels Refrigerator 80"		9900333
Stainless Steel Panels Refrigerator 84"		9904381
Stainless Steel Panels	Freezer Drawers	9900323

#### Features



Preserve just-bought groceries for optimum food freshness, while sealing in flavors and maintaining essential vitamins and minerals.



Lengthen the shelf life and preserve the flavor of your foods with a dual refrigeration system that creates ideal conditions in both the refrigerator and freezer.



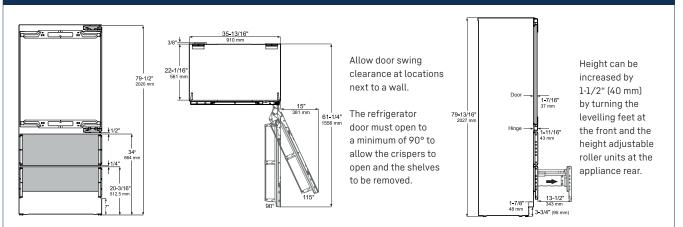
Liebherr's automatic IceMaker produces perfect ice cubes and keeps a constant supply on hand for every occasion.



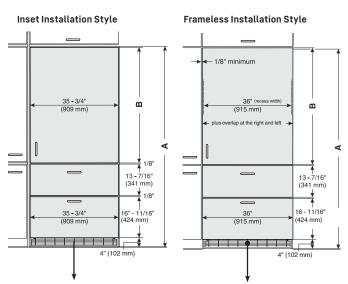
Store food securely within reach thanks to fully extendable pull-out drawers. The SoftTelescopic system provides convenient and reliable self-retraction with soft closing.

# Diagrams

**Product Dimensions** 



### **Panel Dimensions**



The height of this panel cannot be reduced for higher toe kicks as it will reveal structural elements of the appliance. Instead, install appliance on a platform and adjust the opening height to accommodate.

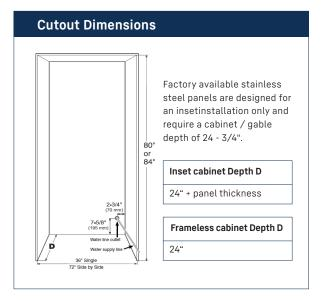
Cabinet opening A	Refrigerator door panel B	Cabinet opening A	Refrigerator door panel B
80"	45-1/2" (1156 mm)	80"	45-5/8" (1159 mm)
84"	49-1/4" (1251 mm)	84"	49-3/4" (1264 mm)

Minimum panel thickness is 5/8" (16 mm).

Maximum panel thickness is 3/4" (20 mm).

Maximum weight of the refrigerator panel is 60 lbs (27 kg).

Maximum weight of each freezer panel is 26.5 lbs (12 kg).



### **Ventilation Requirements**



The appliance do not require ventilation considerations in the cabinetry. The required airflow is directed through the toe kick base. It is important to use the provided cover grille for the ventilation opening. This opening must not be covered.

Subject to modification. For up-to-date information, visit home.liebherr.com.

Specifications are for planning purposes only. For more detailed information, refer to installation instructions or Design Guide.