### 14" CRESCENT ICE MAKER

## MARVEL LOW PROFILE COLLECTION



## **MAIN FEATURES**

- Produces up to 23 lbs of ice per day
- · Stores up to 12 lbs of ice
- · Removable ice bn
- · No pump or drain required
- Crescent ice dimensions: 1/2 W x 3/4 H x 2-1/4 L
- · On / Off switch at the front of the unit
- · Arctic white interior
- · Reversible door allows for right or left swing
- Low profile, ADA-compliant height allows for universal installation applications

#### WARRANTY

 1-year parts and labor warranty and 5-year sealed system parts warranty (see complete warranty for details)

## **FINISH OPTIONS**





DOOR STYLE	MODEL NUMBER	
Solid Stainless Steel	MACR214-SS01B	
Solid Black	MACR214-BS01B	






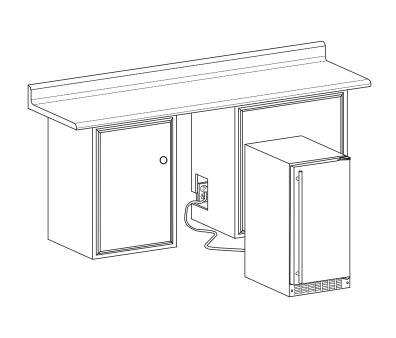


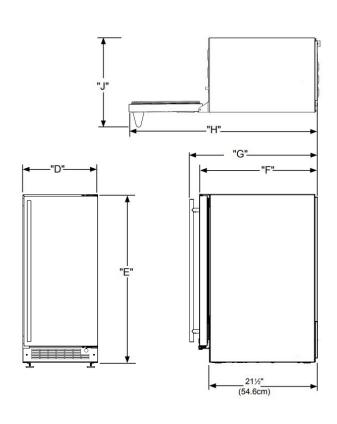






# **DIMENSIONAL DRAWINGS**





ROUGH IN DIMENSIONS*							
"A"	"B"	"C"					
14"	24-7/8"	21-1/2"					
(35.6 cm)	(63.2 cm)	(54.6 cm)					

CABINET DIMENSIONS*									
"D"	"E"	"F"	"G"	"H"	"J"				
13-7/8"	24-3/4""	16-5/8"	18-13/16"	30"	15-7/16"				
(35.2 cm)	(62.9 cm)	(43 cm)	(47.8 cm)	(76.3 cm)	(39.2 cm)				

## **PRODUCT SPECIFICATIONS**

Capacity 12 lbs Cord Length 6 ft.

Electrical Requirements 115V / 60 Hz / 15A

ENERGY STAR No
Refrigerant Type R600a
Sabbath Mode No

**Shipping Dimensions**  $18" \text{ W} \times 25" \text{ D} \times 30" \text{ H}$ 

Shipping Weight 61 lbs

For comprehensive installation instructions, please visit marvelrefrigeration.com to access the owner's guide. All specifications are subject to change without notice.

