

Dimension Guide Whirlpool[®] Dryer - 7.4 cu. ft.

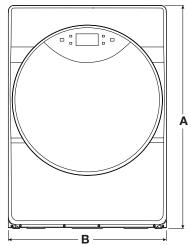
White Available YWED9620HW - Electric WED9620HW - Electric WGD9620HW - Gas Chrome Shadow Available YWED9620HC - Electric WED9620HC - Electric WGD9620HC - Gas Black Available WED9620HBK - Electric WGD9620HBK -Gas




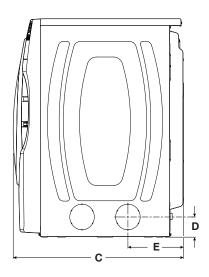
DETAILED PLANNING DIMENSIONS

WARNING: To reduce the risk of fire, electric shock, or injury to persons, read the IMPORTANT SAFETY INSTRUCTIONS and INSTALLATION INSTRUCTIONS, located in your appliance's Owner's Manual, before installing and operating this appliance.

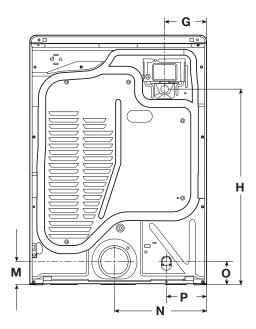
Electrical Requirements							
Fuel Type	Electric	Gas					
Minimum Circuit Amperage Rating	30 A	15 A					
Maximum AMP Draw	24 A	6 A					
Operating Voltage	240 V AC only 230 V AC only (Canada)	120 V AC only					
Operating Frequency	60	60 Hz					

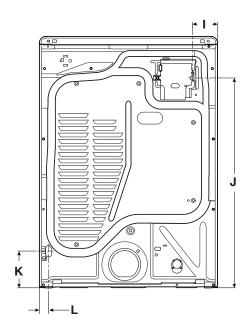






	۰ــــــــــــــــــــــــــــــــــــ						
Product Dimensions							
		in (min)	in (max)	mm (min)	mm (max)		
Α	Height (with feet)	381/8	39	968	989		
В	Width	27	-	686	-		
С	Depth	31	-	787	-		
D	Side Vent Height (feet min)	31⁄2	43/8	89	111		
E	Side Vent (from back)	10 ³ ⁄ ₁₆	-	258	-		
F	Depth with Door Open	54 ⁵ ⁄16	-	1378	-		



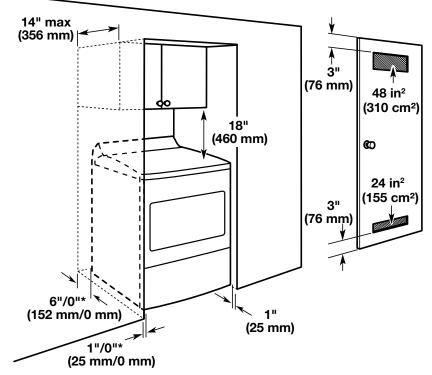


Product Dimensions									
		in (min)	in (max)	mm (min)	mm (max)				
G	Strain Relief from Side (elec)	63%8	-	163	-				
Н	Strain Relief Height (elec)	291/8	30 ¹¹ / ₁₆	759	780				
G	Power Cord from Side (Canadian)	63%8	-	163	-				
Н	Power Cord Height (Canadian)	291/8	30 ¹¹ / ₁₆	759	780				
	Power Cord Length (Canadian)	53¾	-	1356	-				
I	Power Cord from Side (gas)	3 ¹³ ⁄16	-	96	-				
J	Power Cord Height (gas)	31 ¹³ ⁄16	32 ¹¹ / ₁₆	808	829				
	Power Cord Length (gas)	72	-	1828	-				
К	Gas Valve Height	55%	63%	142	163				
L	Gas Valve from Side	1 ¾	-	36	-				
М	Exhaust Duct Height	31⁄2	43%	90	111				
Ν	Exhaust Duct from Side	1 41⁄8	-	358	-				
0	Water Inlet Height	35/8	43%	91	112				
Р	Water Inlet from Side	61/8	-	156	-				

Spacing for recessed area or closet installation

The dimensions shown are for the recommended spacing allowed.

- Additional spacing should be considered for ease of installation and servicing.
- Additional clearances might be required for wall, door, and floor moldings.
- Additional spacing of 1" (25 mm) on all sides of the dryer is recommended to reduce noise transfer.
- For closet installation, with a door, minimum ventilation openings in the top and bottom of the door are required. Louvered doors with equivalent ventilations openings are acceptable.
- Companion appliance spacing should also be considered.



*Recommended/Minimum spacing