

800 Series Dryer with Home Connect® - WQB245AXUC



WQB245AXUC Pearl Steel

The 800 Series dryer is a perfect companion to the 800 series washer, matching in quality, performance and design.

Features & Benefits
With the Home Connect [®] app, control and monitor your appliance remotely and receive helpful notifications on your smart device, including when a cycle is complete.
The heat pump dryer with Self-cleaning Condenser [™] rinses lint with every cycle and simplifies dryer maintenance.
Reduce wrinkles and minimize ironing with new Steam Restore feature.
The 4.0 cu. ft. drum has a large capacity to fit a variety of loads.







General Properties	
Dryer type	Heat Pump
Drum material	Stainless Steel
Interior light	Yes (LED)
Ventless drying (no ducting)	Yes
Stackable	Yes with Stacking Kit Accessory
Silence level	62 dBA
Programs (No.), [Special]	(13) [Steam Restore, Sportswear]
Options (No.), [Special]	(8) [Smart Dry, Dryness Level]
Home Connect [®] (Wi-Fi enabled)	Yes
Energy consumption	125 kWh/yr
ENERGY STAR® Certified	Most Efficient 2024
Capacity	
Capacity	4.0 cu. ft.
Design Elements	
Design Elements Door ring	Chrome
	Chrome Premium LED touch
Door ring	Premium LED
Door ring Control type	Premium LED touch
Door ring Control type Dial	Premium LED touch Illuminated jog dial
Door ring Control type Dial Bosch logo on door glass	Premium LED touch Illuminated jog dial
Door ring Control type Dial Bosch logo on door glass Technical Details	Premium LED touch Illuminated jog dial Yes
Door ring Control type Dial Bosch logo on door glass Technical Details Energy source	Premium LED touch Illuminated jog dial Yes Electric
Door ring Control type Dial Bosch logo on door glass Technical Details Energy source Watts	Premium LED touch Illuminated jog dial Yes Electric 900 W
Door ring Control type Dial Bosch logo on door glass Technical Details Energy source Watts Circuit breaker	Premium LED touch Illuminated jog dial Yes Electric 900 W 15 A*
Door ring Control type Dial Bosch logo on door glass Technical Details Energy source Watts Circuit breaker Volts	Premium LED touch Illuminated jog dial Yes Electric 900 W 15 A* 208/220-240 V
Door ring Control type Dial Bosch logo on door glass Technical Details Energy source Watts Circuit breaker Volts Current	Premium LED touch Illuminated jog dial Yes Electric 900 W 15 A* 208/220-240 V 4 A
Door ring Control type Dial Bosch logo on door glass Technical Details Energy source Watts Circuit breaker Volts Current Frequency Power Cord (included)	Premium LED Illuminated jog dial Yes Electric 900 W 15 A* 208/220-240 V 4 A 60 Hz (Yes) 240V; NEMA 6-15,
Door ring Control type Dial Bosch logo on door glass Technical Details Energy source Watts Circuit breaker Volts Current Frequency Power Cord (included) [Type]	Premium LED Illuminated jog dial Yes Electric 900 W 15 A* 208/220-240 V 4 A 60 Hz (Yes) 240V; NEMA 6-15, sopengal

Dimensions & Weight	
Overall appliance dimensions (HxWxD)	33 1/4" x 23 1/2" x 26"
Net weight	128 lbs
Minimum stack height	67 3/4"

[†]ADA compliance

- Meets ADA height and access requirements when installed on pedestal.
- Meets ADA operable parts requirements for controls and lint filter.

Accessories



Bosch Dryers are supplied with WTZPA20UC adapter to fit a standard 4-Prong, 30A, Dryer receptacle (NEMA 14-30R) to power both Bosch Washers and Dryers. Note: – 3-Prong Adapter may be ordered directly from

- Bosch (not supplied with Washer or Dryer). – Use of two individual NEMA 6-15R or 6-20R
 - receptacles/circuits may be used as alternative means to power Washer and Dryer.



WTZPW2XD Dryer Pedestal



WMZ20600 Drying Rack

*Stated circuit breaker size is if the appliance is plugged into an individual 240/208V, 15A minimum branch circuit.

[†]To be fully ADA compliant, these units must be installed according to ADA guidelines. Please check current ADA requirements for guidance on installation.

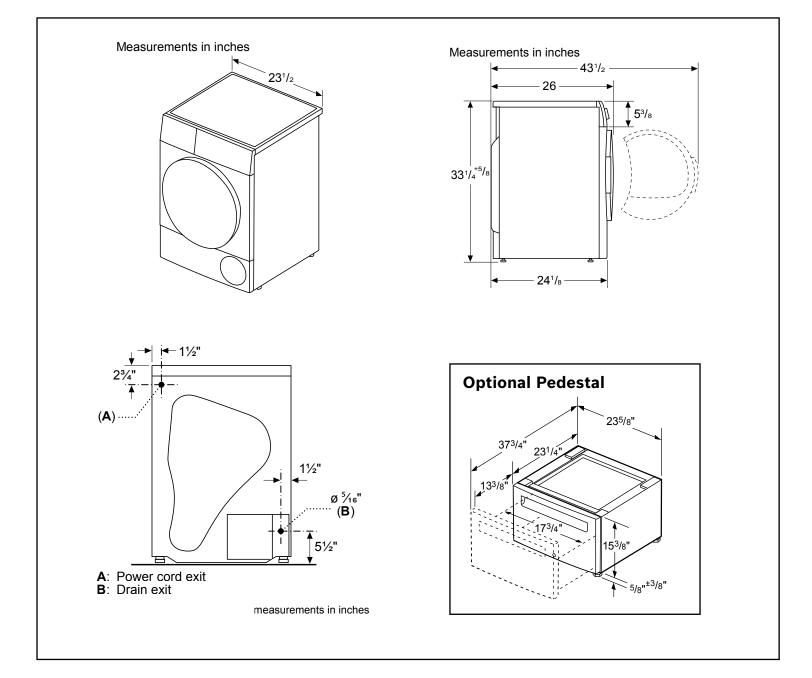
Accessories: To purchase Bosch accessories, cleaners & parts please visit www.bosch-home.com/us/store or call 1-800-944-2904 (Mon to Fri 5 am to 6 pm PST, Sat 6 am to 3 pm PST). Notes: All height, width and depth dimensions are shown in inches. BSH reserves the absolute and unrestricted right to change product materials and specifications, at any time, without notice. Consult the product's installation instructions for final dimensional data and other details prior to making cutout. Warranties: Please see Use & Care manual or Bosch website for statement of limited warranty.

For more information on our entire line of products, go to www.bosch-home.com/us or call 1-800-944-2904



800 Series Dryer with Home Connect® - WQB245AXUC

Installation Details



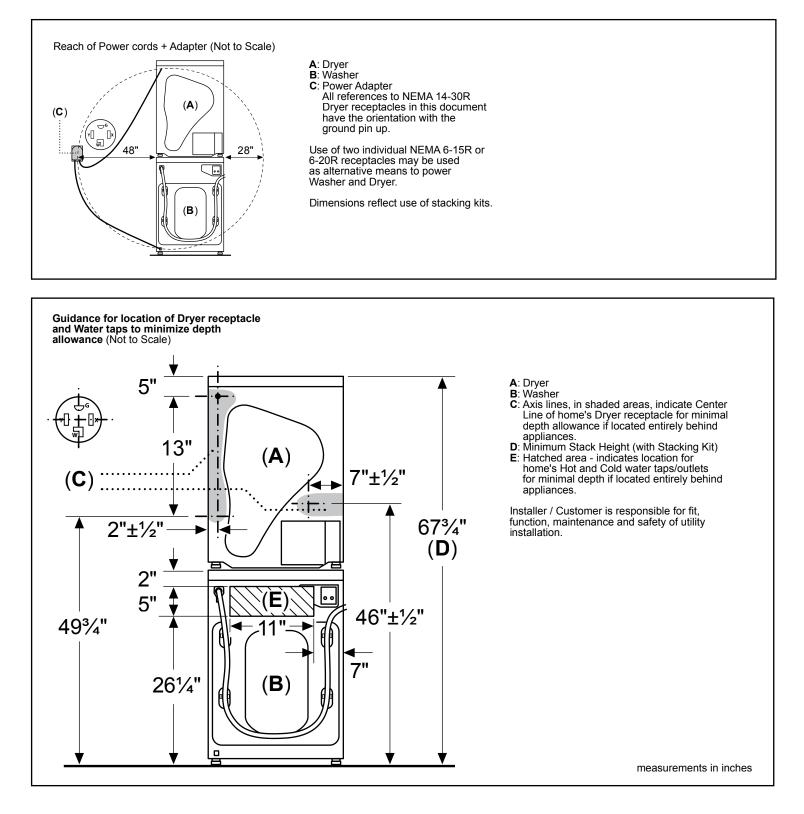
Accessories: To purchase Bosch accessories, cleaners & parts please visit www.bosch-home.com/us/store or call 1-800-944-2904 (Mon to Fri 5 am to 6 pm PST, Sat 6 am to 3 pm PST). Notes: All height, width and depth dimensions are shown in inches. BSH reserves the absolute and unrestricted right to change product materials and specifications, at any time, without notice. Consult the product's installation instructions for final dimensional data and other details prior to making cutout. Warranties: Please see Use & Care manual or Bosch website for statement of limited warranty.

For more information on our entire line of products, go to www.bosch-home.com/us or call 1-800-944-2904

800 Series Dryer with Home Connect® - WQB245AXUC

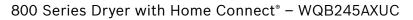


Installation Details



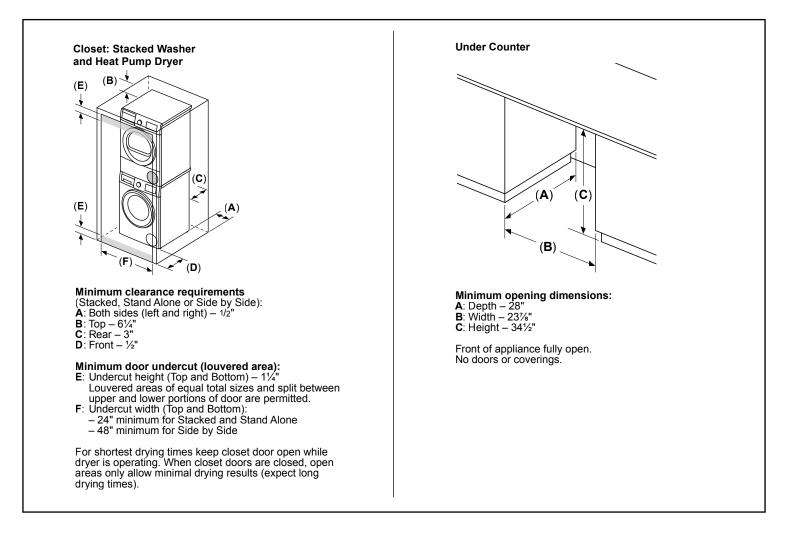
Accessories: To purchase Bosch accessories, cleaners & parts please visit www.bosch-home.com/us/store or call 1-800-944-2904 (Mon to Fri 5 am to 6 pm PST, Sat 6 am to 3 pm PST). Notes: All height, width and depth dimensions are shown in inches. BSH reserves the absolute and unrestricted right to change product materials and specifications, at any time, without notice. Consult the product's installation instructions for final dimensional data and other details prior to making cutout. Warranties: Please see Use & Care manual or Bosch website for statement of limited warranty.

For more information on our entire line of products, go to www.bosch-home.com/us or call 1-800-944-2904





Installation Details



Accessories: To purchase Bosch accessories, cleaners & parts please visit www.bosch-home.com/us/store or call 1-800-944-2904 (Mon to Fri 5 am to 6 pm PST, Sat 6 am to 3 pm PST). Notes: All height, width and depth dimensions are shown in inches. BSH reserves the absolute and unrestricted right to change product materials and specifications, at any time, without notice. Consult the product's installation instructions for final dimensional data and other details prior to making cutout. Warranties: Please see Use & Care manual or Bosch website for statement of limited warranty.

For more information on our entire line of products, go to www.bosch-home.com/us or call 1-800-944-2904