Café™ ENERGY STAR® 27.8 Cu. Ft. 4- Door French-Door Refrigerator

CVE28DP4NW2 / CVE28DP2NS1 / CVE28DP3ND1







CVF28DP4NW2 Matte White with Brushed Bronze handles







ALSO AVAILABLE IN



CVE28DP2NS1 Stainless Steel with Brushed Stainless handles



CVE28DP3ND1 Matte Black with Brushed Stainless handles





Enjoy the flexibility of a Convertible Drawer with Soft Freeze with settings as low as 23 degrees or as high as 42 degrees, and keep items organized with sliding glass dividers

Relish the bright, uniform light of an **LED light wall** that spans the back wall of the refrigerator, illuminating the fresh food section so every item is easy to find

Effortlessly fill containers with filtered water by simply pressing the AutoFill button which uses sensors to dispense the perfect amount every time

A **Humidity Control System** provides an environment for leafy green vegetables to last 2-1/2 times longer than standard vegetables drawers. (*Based on internal testing vs. similar size vegetable drawers with humidity controls from a leading competitor.)

Easily pull out a slim, full-width tray to accommodate gourmet pizzas and other frozen, uniquely shaped items

Receive alerts on your smart device whenever your refrigerator's internal temperature dips below normal, thanks to built-in WiFi connectivity that helps you keep foods party-platter ready

From produce to packaged goods, keep any food fresh with **TwinChill**™ evaporators that create separate climates in the fresh food and freezer sections

Spend more time filling and less time fumbling thanks to the **Integrated** Dispenser Design, which senses your proximity and automatically illuminates, so you never have to compromise on function and fashion

APPEARANCE

THI I EMILITIES		
Exterior design	Bowed flat top	
Handle	Café™	
Handle design	Café Pro	
Hidden door hinge(s)	Yes	

FEATURES

I LATI CICLO			
Configuration	French-door & Double drawer		
WiFi connect	Built-in		
Connected capabilities	Amazon Alexa; The Google Assistant; IFTTT		
Temperature management features	Multiflow air system		
Temperature management system	TwinChill™ evaporators		
Defrost type	Frost Guard		
Control type	Electronic temperature controls		
Dispenser	Large stainless steel; Cubes, crushed ice and chilled water		
Dispenser features	Hands-free AutoFill; Door alarm; LED dispenser light; Water filter indicator light		
Icemaker	Space saving ice		
Water filtration	GE water filtration 6 month; XWF; Water filter indicator light		
Filter location	Left wall		
Fresh food cabinet drawers	2 total; 2 adjustable humidity drawers		
Fresh food cabinet shelves	4 glass split; 1 Quick Space shelf		
Fresh food door bins	6 total; 2 with gallon storage; 1 adjustable		
Fresh food door features	Dairy compartment		
Fresh food features	LED light wall; Deli pan		
Freezer door bins	3 (2 adjustable tilt-out)		
Freezer storage baskets	2 full-width		
Freezer features	Interior lighting - LED; Freezer drawer with full-extension slides		
Exterior style	Free-standing		
Leveling system	2 point front adjustable		
Performance features	Easily removable door gaskets; Sabbath Mode capable		
Center drawer features	Convertible drawer; 6 temperature settings (Soft Freeze, Meats, Beverages, Snacks, Wine, Lock); 2 Tuck Away glass dividers; Full-extension slides		
Center drawer features	Freeze, Meats, Beverages, Snacks, Wine, Lock);		


CAPACITY

Total capacity (cubic feet)	27.8 cu. ft.
Fresh food capacity	15.62 cu. ft.
Freezer capacity	8.57 cu. ft.
Convertible drawer capacity	3.62 cu. ft.

WEIGHTS & DIMENSIONS

Overall depth	36-3/4 in.
Overall height	69-7/8 in.
Overall width	35-5/8 in.
Case depth without door	29-3/8 in.
Depth with door open 90°	48-3/8 in.
Depth without handle	34-1/4 in.
Height to top of hinge	69-3/4 in.
Height to top of case	68-5/8 in.
Width w/door open 90 degrees incl. handle	44-7/8 in.
Back air clearances	2 in.
Side air clearances	1/8 in.
Top air clearances	1in.
Approximate shipping weight	408 lb.
Net weight	375 lb.

Café[™] ENERGY STAR® 27.8 Cu. Ft. 4- Door French-Door Refrigerator



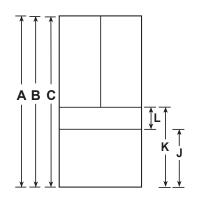
CAF

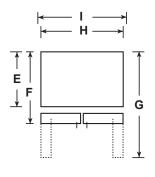
CVE28DP4NW2 / CVE28DP2NS1 / CVE28DP3ND1

WARRANTY

Limited 1-year entire appliance; Limited 5-year sealed
refrigerating system
Limited 1-year entire appliance; Limited 5-year sealed
refrigerating system
See written warranty for full details

DIMENSIONS





	A - Overall Height to top of door (in)	69 7/8
	B - Height to top of hinge cover (in)	69 3/4
	C - Height to top of case (in)	68 5/8
	D - Hinge Cover Depth from Case Flange (in)	6
E - Case Depth without door (in)		29 3/8
sion	F - Case Depth without Door Handle (in) G - Depth with FF Door open 90 deg (in)	
Ove		
ā	H - Case Width (in)	35 5/8
	I - Width with door open 90 deg including handle (in)	44 7/8
	J - Top endcap of FZ drawer to floor (in)	24 1/2
	K - Top endcap of Middle drawer to floor (in)	33 1/2
	L - End cap to End cap height of middle drawer (in)	8 5/8

ADDITIONAL ACCESSORIES



CXQB4H4PNBZ Brushed Bronze 4 handles (Standard on Matte White)



CXQB4H4PNSS Brushed Stainless 4 handles (Standard on Matte Black and Stainless Steel)



CXQB4H4PNBT Brushed Black 4 handles



CXQB4H4PNCU Brushed Copper 4 handles



CXQB4H4PNCG Brushed Brass 4 handles



CXQB4H4PNFB Flat Black 4 handles



CKQBLSFNW2 Matte White Side Panel



CKQBRSFNW2 Matte White Side Panel (right)