



# FULL MATTE BLACK FINISH – FROM COOKTOP TO LEGS AND EVERYTHING IN BETWEEN.

#### **MAIN FEATURES:**



ALL BRASS BURNERS



FULLY EQUIPPED OVEN CAVITY

+
SOFT CLOSE DOOR



SOFT TOUCH PRO KNOBS



FULL-WIDTH STORAGE DRAWER



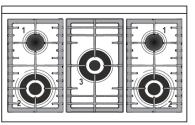
TOUCH CONTROL CLOCK



DUAL CONVECTION FANS

**COLOR KNOBS SET** 

### **COOKTOP CONFIGURATION:**



BURNER REF	MAX BTU
1	8,000
2	12,000
3 - Dual	17,000
3 - Inner	2,800
3 - Outer	14,200

# VMFSGE365EE

# **ULTIMA MIDNIGHT DUAL FUEL 36" RANGE**

ULTIMA MIDNIGE	II DUAL FU	EL 36" RANGE	
GENERAL FEATURES			
Size	36"		
Туре	Dual Fuel		
Clock and Timer	Touch Control 8	& Programmable	
Control Knobs	Matte Black – S	oft Touch Pro Knobs	
Liquid Propane (LP)	LP Conversion	Kit Included	
Power Requirements	120/240 Volt 60 30 Amp dedicat	• =	
Warranty	2 years parts &	labor within policy	
COOKTOP FEATURES			
Burners	5 Sealed SABA	F Brass – 57,000BTU	
Double Ring	5,000 - 12,000 I	BTU x 2	
Semi-Rapid	1,500 - 8,000 B	TU x 2	
Dual Burner	1,100 - 17,000 I	BTU x 1	
Ignition Type	One-Touch, Ins Thermocouple I	tant with Safety Shut-off eature	
Grates	Continuous Cas	t Iron	
Griddle	Optional		
Wok Support Ring	Included – Cast	Iron	
OVEN FEATURES			
Interior Oven Dims.	5.0 cu.ft. / 30W	x 16D x 15.5H	
Convection Fan	Dual Convection	n Fans	
European Convection	Yes		
Broil Element	Yes – Full Width	ı, Closed Door	
Broiler Power	3,000W		
Functions		ake , Upper Bake, Broil, vection Bake, Convectior izza, Fan Assist	
Oven Door	3 Pane Remova	ble Glass	
Oven Lights	4 LED		
Oven Interior	Easy-clean enar	mel + Catalytic panels	
Included Accessories	2 – glide suppo 1 – space save 1 – air fry tray	<ul> <li>1 – standard rack, position adjustable</li> <li>2 – glide supports, position stationary</li> <li>1 – space saver shelf</li> </ul>	
DIMENSIONS			
Width (in)	35 %		
Height (in)	35 <sup>3</sup> / <sub>8</sub> " – 37 <sup>1</sup> / <sub>4</sub> "		
Depth (in)	25 <sup>1</sup> / <sub>4</sub> "		
Island Trim	3"H (available fo	or purchase as accessory	
OPTIONAL ACCESSORIES			
TEPPANYAKI GRIDDLE	Stainless Steel	VEGRL300SS	
STEAK GRIDDLE PAN	Cast Iron	VEGRD100C	
SIMMER PLATE	Cast Iron	VEMSIM	
SMALL POT REDUCER	Cast Iron	VEMSPR	
		\/EI/\/\D\0E0D::	

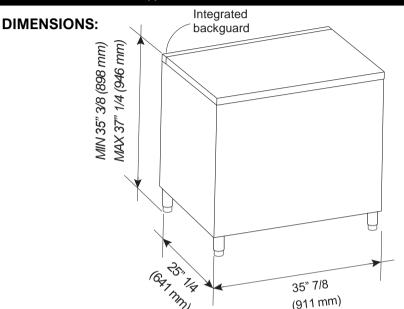
Burgundy

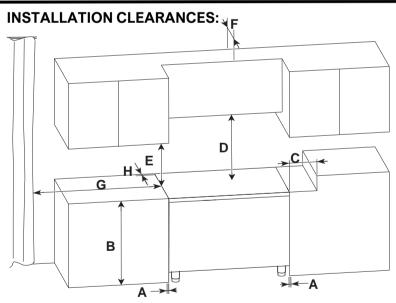
**VEKNDGESBU** 



# VMFSGE365-ULTIMA MIDNIGHT 36" DUAL FUEL RANGE

EuroChef USA I www.veronaappliances.com



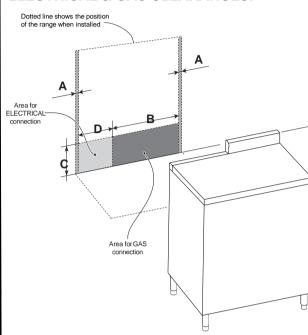


Ref.	inch	mm
Α	0"	0
В	37" 1/2 (*)	953 (*)
С	11" 13/16	300
D	30" or 36" minimum	762 or 914 minimum
Е	18" minimum	457 minimum
F	13" maximum	330 maximum
G	20" minimum	500 minimum
Н	0"	0

(\*) Maximum height of cabinetry immediately adjacent to the range (from floor to countertop). Depending on the height of the feet adjustment. The cooking surface must sit flush or above countertop level.



## **ELECTRICAL & GAS CLEARANCES:**



Ref.	inch	mm
Α	1/4"	6
В	23" 9/16	599
С	8" 1/8 - 10" 1/8 (*)	207 - 257 (*)
D	11" 13/16	300

(\*): Depending on height of appliance legs

#### **IMPORTANT: 4-WIRE INSTALLATION REQUIRED**

Please follow full instructions for 4-wire installation found within the installation manual provided with the appliance.

