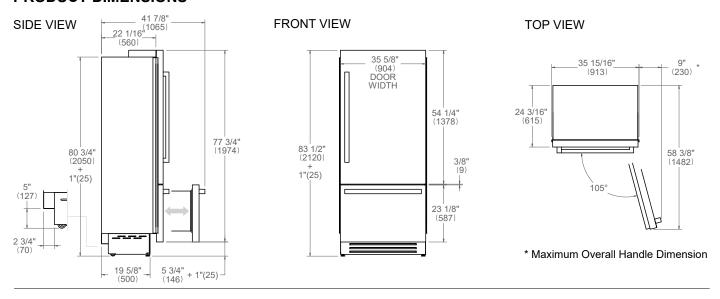
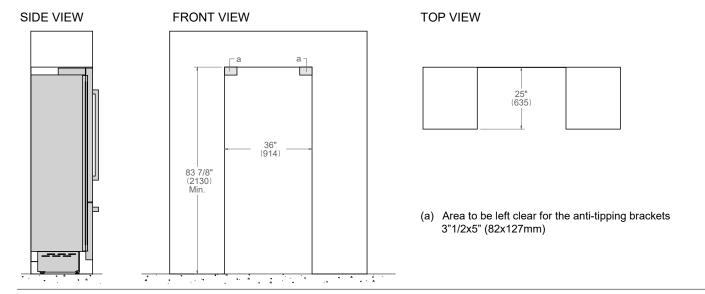
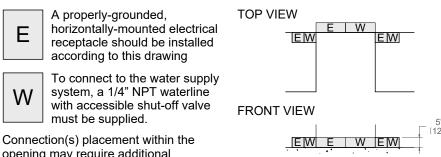
PRODUCT DIMENSIONS



CUTOUT DIMENSIONS



ELECTRICAL & WATER CONNECTION



INSTALLATION REQUIREMENTS

If the appliance(s) is not connected through the side profile trims to secured cabinetry anti-tip brackets must be installed.

opening may require additional cabinet depth.

E

W

A separate circuit breaker servicing only this appliance is recommended. For installation of multiple products in combination, refer to the Built-in Food Preservation Design Guide. Dimensions in parentheses are millimeters unless otherwise specified.